# 2023 Unit Recharter

Recharter Opens October 2, 2022

Internet Recharter Complete by November 15, 2022 Validate Recharter and Proceed to Payment

Recharter is CLOSED December 31, 2022



# Key Dates - 2022

- October 2<sup>nd</sup> Internet Recharter Opens
- November 15<sup>th</sup> Units Final Review & Submit Recharter.
- December Longhorn Council Reviews Docs and Processes Recharters.
- December 31<sup>st</sup> Recharter CLOSED.



# What Happens if your Unit Does Not Complete Recharter On Time?

- 1. Your Charter Processing will be **delayed**.
- 2. You Jeopardize BSA Insurance for your Unit.
- 3. You Jeopardize BSA Rank Advancements for your Unit.
- 4. Unit Commissioners will **call** you during the Holiday.
- 5. District Commissioner will call you during the holiday.
- 6. Council Commissioner will call you during the holiday.
- 7. Reminder; Council is closed during the holiday.

Please complete your recharter before November 15<sup>th</sup>.

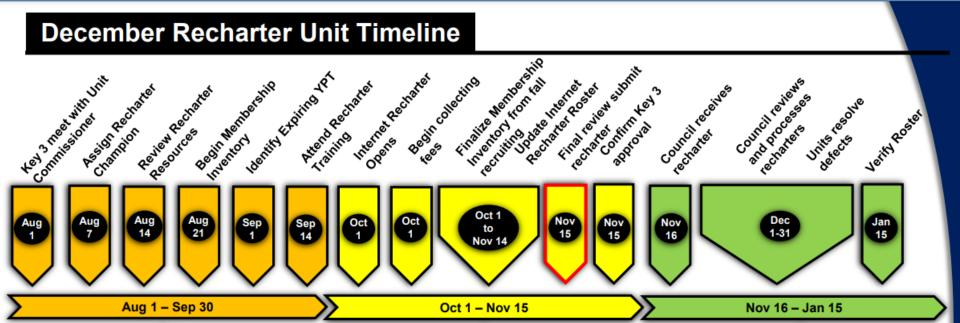
Prepared For Life™

Colort Dechautes Month 9 Venusss	December		
Select Recharter Month & Year >>>	2022		
STAGE 1			
Key 3 meet with Unit Commissioner	8/1/22		
Assign Recharter Champion	8/7/22		
Review Recharter Resources	8/14/22		
Begin Membership Inventory	8/21/22		
Identify Expiring YPT	9/1/22		
Attend Recharter Training	9/14/22		
STAGE 2			
Internet Recharter Opens	10/1/22		
Begin collecting fees	10/1/22		
Finalize membership inventory	10/30/22		
Update internet recharter roster	11/15/22		
Final review/submit recharter	11/15/22		
Confirm Key 3 approval	11/15/22		
STAGE 3			
Council received recharter	11/16/22		
Council reviews and processes charter	12/31/22		
Units resolve defects	12/31/22		
Verify final my.scouting roster	1/15/22		

## 2022 Charter Renewal Calculator



## Recharter Timeline



#### Stage 1 - Recharter Prep

- Meet with unit commissioner review recharter timeline
- 2. Assign recharter champion
- 3. Review recharter resources
- 4. Begin membership inventory
- 5. Identify YPT expiring before Mar 1

#### Stage 2 - Internet Recharter

- 1. Update/Add/Remove members from roster
- 2. Re-check and verify YPT training
- 3. Finalize membership inventory/fall recruitment
- 4. Collect fees & submit roster
- 5. Member of key 3 approves

#### Stage 3 - Council Process

- 1. Council receives recharter
- 2. Validates recharter
- 3. Unit resolve defects or missing paperwork
- 4. Unit verifies My.Scouting roster

### Internet Recharter Resources

- https://advancements.scouting.org
- 2022 December Recharter Unit Timeline
- 2022 Internet Recharter Guideline
- Charter Renewal Calculator
- 2022 User Guide
- Exploring Addendum
- <a href="https://www.scouting.org/resources/internet-rechartering/">https://www.scouting.org/resources/internet-rechartering/</a>
  <a href="Prepared">Prepared</a>. For Life.™</a>

#### Important Recharter Changes for 2022

- YPT non-compliance is now an <u>error</u> for the unit.
- The Council Registrar can view your charter and assist unit in real time.
- Enabled printing of unit charter <u>prior to submitting</u> for review.
- Updated features to both register and to identify multiples.
- Improved **recharter validation** (i.e., min # of leaders or too many leaders in a position, background check and YPT)
- Improved payment processes, particularly using ACH.
- Improved recharter support for Exploring Posts and Clubs.
- Email approval will be sent to both Unit Key 3 and Key 3 Delegates.
- **Demo Tool** for Commissioners (aka Sandbox)



# Youth Protection Training

- Youth Protection Training is required for each adult on the unit charter, and all adults registered in Scouting in the Longhorn Council.
- All adults must have record of current YPT certification through the end of 2023.
- Every <u>new Adult Application</u> must include a Youth Protection Training certificate.
- Please make sure all adults have valid YPT certification. You
  will not be able to complete your charter renewal if any
  registered adult has <u>expired YPT certification during 2023</u>.
- Training can be completed online through <a href="https://my.scouting.org">https://my.scouting.org</a>.

# **Background Check Consent Form**

 Adults who have not turned in the background check form will have their re-registration held until they provide the form.

Click here > Disclosure Form



#### Backdating Will No Longer Be Available

- A <u>new process is being implemented</u> effective immediately to ensure that every member is following the Youth Protection Training Standards as well as background check requirements.
- To ensure BSA requirements are being followed, all new and dropped units created will have an effective date of the month that it is posted and cannot be backdated to a previous month.
- Please communicate to <u>any new unit being established</u>, that they <u>cannot begin meeting until</u> the unit has been posted and all BSA requirements have been met by their members. **An** effective date change request will no longer be available to request through Member Care.
- This new process also includes the backdating of individual members. The ability to backdate
  individual members will no longer be available. This means that the effective date of a new
  member should be the month in which the member is posted and should never be backdated
  to a previous month.

Please note that this does not affect the backdating of youth registrations.

Those will remain the same and all request submitted through Member Care

Prepared. For Life.™

## 2022 LHC Membership Fees





# **Longhorn Council Fees for Charter**

Unit Charter Fee

\$100.00

Individual Member Fee

-(All youth)

\$75.00

– (All Adults & Explorer Youth)

\$45.00

 Longhorn Council Local Insurance Fee (Each Member)

<u>\$12.00</u>



## **Longhorn Council Fees for Charter**

- Youth Joining Fee (one-time) <u>25.00</u>
  - New youth after August 1, 2022
- Scout Life magazine subscription \$15.00
- All online member applications after October 1<sup>st</sup> will pay the prorated fee for the remainder of 2022. Members will pay the full membership fee for 2023.
- Membership Fee Resource

# **Online Recharter Payments**

- Payments should be submitted online.
  - **Keep it simple and PAY ONLINE**.

- Pay by Credit Card- 3% charge assessed.
  - **▶** Pay by <u>Electronic Check</u> no fee.



## **New Member Coordinator**

Every unit is encouraged to have an <u>NMC</u>



An NMC is a <u>Member of the unit committee</u>

The NMC can count as one of the <u>two minimum</u> required committee members

 NMC welcomes new youth and adults, makes them feel welcome and orients them to unit

# Unit Membership Inventory

#### A committee member should contact every family to:

- Verify members re-registering with the unit, noting what unit is their primary registration if in multiple units.
- Verify Scout Life subscription.
- Communicate <u>fees</u> and unit payment due date.
- Once the membership inventory is completed (retain the roster) needed during the data input process.

Prepared. For Life.™

START NOW!

- Send BSA <u>New Member Applications to LHC</u>. Ensure all Youth and Adult applications are turned in to the BSA office during **September/October**.
  - Update your in-house <u>unit roster</u> (include e-mail addresses, Scouting current position, contact info.) (my.scouting.org – Member Manager)
- October: Collect Member recharter fees.
- Keep track of who's paid, who's not going to reregister and position changes.

Prepared. For Life.<sup>™</sup>

#### **ALL RECHARTERS MUST BE COMPLETED BY 12/31/2022**

- Ensure that the <u>currently registered unit Key 3 leaders are correct</u> in <u>My.Scouting</u> so they can e-approve member and charter renewals. This is essential and must be done as soon as possible since changes at this step can delay the subsequent steps.
- The <u>Key 3 leaders will receive an email</u> for a <u>final digital approval signature</u>. This
  must be completed in order to finalize the Charter Renewal. *Unit leaders*: If you have
  not discussed approval with the Chartered Organization Representative or received
  consent to proceed, do NOT sign the document.
- If you have chosen to <u>pay by E-Check</u>, please <u>be aware that an email will be sent to you with instructions for verifying two micro deposits</u>. These micro deposits <u>must be validated</u> by you in order to complete the payment process. Your charter renewal will not complete the submittal process until the micro deposits are confirmed.

#### **ALL RECHARTERS MUST BE COMPLETED BY 12/31/2022**

- Check that <u>all youth</u> and adults <u>are currently registered</u> with the unit roster in my.scouting.org.
- Complete and approve the on-line Unit Recharter process. This can be found by logging into Internet Advancement 2.0 and clicking on Recharter -Internet Recharter Log In
- Pay the 2023 BSA Registration fees and the Council Fees online through the Internet Recharter site. The preferred method to pay the recharter and council fee is via e-check or Credit Card.
- Applications for any new youth must be uploaded into the charter renewal.

- Applications for <u>any new adults must be uploaded into the charter renewal</u> as well as their <u>Youth Protection Training Certificate</u> and <u>Criminal Background Check Authorization</u>. This includes any adult who is moving from a Tiger Parent or Lion Parent into a leadership position and those who have turned 18 and are moving from a youth position to an Assistant Scoutmaster position or that is being entered as a UP, VP or EP (Unit Participant, Venturing Participant or Exploring Participant). You will need to enter any adult who is on the charter as an AP or LP and moving into a leadership position or a youth moving into a new leader position or into a UP/VP or EP as **New Adult** and upload all required documents.
- Confirm that all required information has been completed on the <u>adult and</u> <u>youth applications</u> before uploading the documents.
- Note: A unit's rechartering application **CANNOT** be approved by the National Service Center until **all steps are complete**.

#### **ALL RECHARTERS MUST BE COMPLETED BY 12/31/2022**

If you have chosen to pay by E-Check, please <u>be aware that an email will</u>
 <u>be sent to you with instructions for verifying two micro deposits</u>. These
 micro deposits must be validated by you in order to complete the payment
 process. Your charter renewal will not complete the submittal process until
 the micro deposits are confirmed.



#### **Best Practices**

- Recharter is often held up by a few individuals who are <u>slow to pay</u>.
- Give a deadline (*November 15<sup>th</sup>*) for payment and proceed with recharter with those who paid on time.
- If payment is not made, move on without them.
- Members who don't pay can submit a new paper application with fees before December 31<sup>st</sup> without losing their membership.

Prepared. For Life.<sup>™</sup>

## **Best Practices Continued**

 Alert all leaders that they must have a current Youth Protection Training (YPT certificate) on file. How To Guide

• Hit the "Refresh" button before submitting the recharter to ensure online registrations that occurred after you started are captured and included in the recharter process.

## **Best Practices Continued**

 For those who will be a MULTIPLE on your charter, <u>identify the unit</u> where they are paying their fees.



### **Avoid Common Recharter Issues**

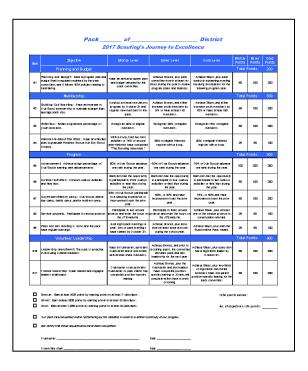
- Missing or Expired Youth Protection Training
- Missing Signed Criminal Background Check Approval Form
- Missing Signatures (Applications, Background Checks)
- Missing Key 3 Approval
- Missing Adult Applications
- Money Incorrect
- Youth Turned 18 Needs Youth Protection Training, Criminal Background Check, and Application

# Journey to Excellence (JTE)

- Evaluate your unit's progress toward achieving the Journey to Excellence.
- Review your unit's goals, successes, and vision for the coming year, including a succession plan for future key leadership.
- Identify any areas of improvement—leadership, program, membership, youth and unit retention.
- Determine any specific actions needed to assist with unit improvements and determine who will follow up on those actions.



## **JTE Unit Award Scorecards**



		of		District			
	201	7 Scouting's J	ourney to Exce	ellence			
tlem	pojective	Brona Lewi	Silver Level	Gold Level	Bron 29 Points	Silver Points	Goto Point
	Ranning and Budget				Total	Points:	200
æı	Planning and budget have a program plan and budget halfs regularly reviewed by the committee, and it follows ISDA policies related to fundations.	Naue ananyual program plan and budge Ladop led by the trop committee.	Addition from tiplus from committee needs altered to the first surface from the program plans and thences.	Addition Silver, plus from conducts apparating needing involving youth leaders for the solowing program year.	50	æ	220
	Membership				Total	Points:	500
ec;	Building Boy Bouring: Have an increase in Boy Scouline materation or maintain a larger from average those size.	Have a membership growth plan hall includes a recruit- mentactuity and register row members in the toop.	Addess Broce, and either horease youth members by 5% or haus alleas I 25 members.	Actions Silver, and either increase youthnembers by 50% or have alleas (36 members.	50	100	200
æs	Perhention: Relation right (consider contage of youth members.	Reregis ier 76% oveligible members	Peregis in 32% of eligible nembers.	Remgieler SPK of eilglich membere	50	100	200
84	Webelo Glo-Boso then ofton: Have an effectue plan to recruit Webelos Scouls Into the Iroop.	With agrack or Wellelor den, hold two lothilacitudes .	Actieus Bonze, plus recruit Mo Westko Scrub .	Addiese Bronze, plus provide al least one den d'ier lio a padi and recruit fue Webelos Scouls .	25	50	100
	Program		"		Total	Points:	900
AS	Advancement: Advicus a high percentage of Bo Docub carring rank absoncements.	+D% or Boy Boouts advance one rank during the year.	SDN of by Saulo attance one rank during the year.	GDK or Boy Scoule advance one rank during the year.	50	100	212
46	Shart ferm camping: Contuct short-term or weekend campout throughout he year.	Conduct four shor Herm overright campouls.	Conduct seven stor Herm overnight campouls.	Conductrine short tem overright compouls.	50	100	211
ar	Lang-ferm camping: Partidpale in along-term camp with a majority of the troop in alteriance.	The trop paricipality in a long term camp.	item camp.	106 of Boouts altered a long- term camp.	so	100	21
MS	Bentse projects: Partidpals in service projects, with allesel one benefiting the chartered organization.	Perkipale in thee service projects and enter the hours or he JTE website.	For Edpain in Your could be parole of and enter the house of the JTE website.	he JTEvebrile.	25	so	100
	Patrol method : Use the patrol method to desclop youth leaders.	The toop has patiots, and each has a patiot leafer. There is an OFL, if more than one patiot. The PLO meets at least four lines agent.	The state of the s	Advisor Biber, plus PLO mee's of less lien lines. At less lone Boouthan attended an attuanced harring course, such as NYLT or Order of the Arose Comptence.	so	æ	200
	Volunteer Leadership				Total	Points:	400
#1D	Leader thip and firmity impagement. The troop is proactive innecruting puridentication and communicates regularly with parents.	Haze a Scoulmar let, an assistant Scoulmar let, and a committe with all bas i here members.	Actions from glus he troop holds two courts officing, where toop plans are reviewed with parents.	Advisor Bronze, plus he trop holds there cour brothonor, where trop plans are reultwest with parents.	50		ш
#11	Trained leadership: Have haired and orgaged leaders at all levels.	Scoulmanter or an assistant Scoulmanter has completed post fore-specific training.	Advisue thome, plus the books as termed CDN of and bin the completed post low-specific having or, if new, will complete within here months of lighting.	Actions Obsert plus two-thirds of active committee members must have completed thosy of omnittee of their general at the lone person has altered annels and of their ground involving at load of 5 days or note.	so	sac .	200
_							
8	Billion: Carnal lead 150 points by earling points in at least Bottleduce.				tceanet:		_
ŏ					retire scott	h po teto:	
0	Our hopp in a complete or other recreations by the identifier in code to enable to contract our programs.						
0	We cently that these requirements have been con-	pereu:					
	Souther tr						
	Connille dat (als						
	Consistorer		tale				
	Picture structive substitute the Smil sends						

	Crew	of		District			
	201	7 Scouting's J	ourney to Exc	ellence			
bert.	Dojectiva	Bronze Lewi	Silver Level	Gold Level	Bronza Pointa	Stor	Gold
	Planning and Budget				Total		200
arı	Panning and budget Have a program plan and budget hall requisity materially be committee, and it follows SDA policies relating to surfreshing.	Have an annual program plan and budge! adopted by the crew cosmillite.	Addess frome, plus crew consilies need alleas date from the program plane and frances.	Achieve Sitter, plus crew conducts a planning in seiling hooking youth teaters for the following program year.	so.	100	200
	Membership				Total	oints:	500
M2	Building Venturing: Have an increase in Venturing in embership or maintain a larger from exercise crew size.	Haus amenitership growth plan hall holder a recordings actually and register new members in the crew.	Achiese Gronze, and either increase youth members by 5% or hour at least 10 members.	Actions Starr, and either increase youth members by 10% or hous allicar i 15 members with an increase out i be lyear.	œ	200	m
AG	Refer to n : Retain a righticant percentage of youth members .	Remgir ior SDN of eligible members.	Reregister GD% orieityible members	Remgir br 79% of eligible members.	50	100	200
	Program				Total	oints:	800
m	Adverture: Confucingular actualler including a Ther Hor Ther Hilladuenture.	Conduct alleast four activities including a Tention Tier II adventure.	Conduct a Hear Hue actuites and altered 60% of youth participate in a Ter Hor Tier H adurnture.	Conduct alleas I stractules and alleas I SON of youth participate in a Tier II or Tier III adventure.	so.	100	200
as	Leadership: Secretop youth who will provide leadership to crew needings and activities.	Have a president, utoz president, secretary, and resource leading the crew.	Achieux Bronz, plus officers neer all basists lines. The crew controls officer training.	Addese Site ricue), plus each crew actuity has a youth teater.	50	100	200
M	Percenti granth: Provide apportunities for achievement and retractualization.	Ome members participale in advancement by earning the VenAuring Award.	Achieus Bronze, plus crew program indudes ai le asi Ives experiental trabing rendons.	Active Ster leet, plus the devites members earning the Ordovery, Pathinder or Duranti Awards.	so.	100	200
æ	Bernise : For high ale in service projects, with all least one benefiting the charleted organization.	Participate in two service projects and enter the hours on the JTE website.	Partidipate in these service protects and enter the hours on the JTE website.	Farlicipale in four sensite projects and enter he fours on the JTE website.	90	100	200
	Volunteer Leadership				Total	oints:	500
ACS	Leafer this requirement: Have a proactive approach in recruiting sufficient leaders and communicating with parents.	Have an adultor, associate adultor, and a committee with alleas I bree members.	Actiese Bronze, plus the crew- holds a meeting where plans are reviewed with parents.	Achiese Oliver, plus adult leadership is identified prior to he start of the next program year.	50	100	200
æ	Trained Inaderchia: Have baired and engaged leaders also levels.	Adultor or an associate adultor has completed position specific taining.	Achiese Bronze, plus the adabor and all associates have completed accilion- gradic having or, if new, will complete within have monitor or loining.	Actions Silver, plus allicas I leo committe members have congleted crew committee habring.	100	200	300
п							
ä							
ō	Gold: Barn at least 1,100 points by earning points	in alleas (7 objectives .		No. of the	jed se ost	h points:	
_	Our crew has conspicted online rechartering by the	a charaitre in ordanto matitalin cu	ordinally of our program .				
_	Our clear in a conjugated control informating by the control in order to interest control by a Cut yieldiget.  We config first firste requirements i have been completed:						
	Miller		tole				
	Orew President		Date				
	Completioner	Code					
	This form structures submittening the Sanut service	e center or your unit connectable					

Submit JTE Forms to your District Commissioner



## Questions can be answered by...

- Your Unit Commissioner
- ACC for Recharter, John Hearrell
  - <u>jhearrell@nase.org</u> or 817.995.7715
- District Executive for Orion, Bella McKean
  - isabella.mckean@scouting.org or 817.231.8502
- Longhorn Council Registrar, Stacy Cummings
  - Stacy.Cummings@scouting.org or 817.231.8567



# Internet Recharter 2.0 Part Two

Click Here
to view slides on your monitor

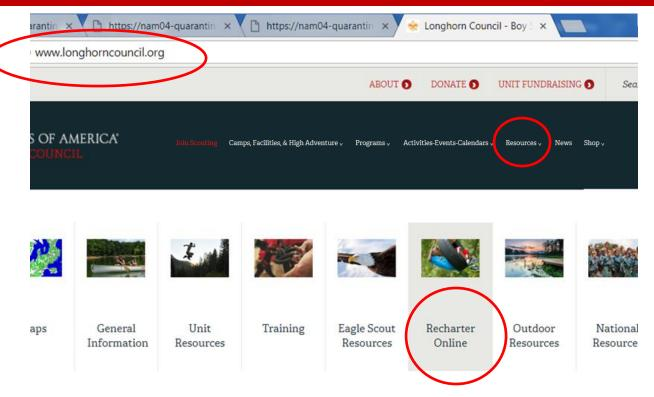


#### Internet Recharter 2.0

- ➤ Charter Renewal Resources
  - ➤ Online Internet 2.0
- New Recharter Guidebook Information
  - User Guide Updated
  - ➤ Training Video Updated

https://www.scouting.org/resources/internet-rechartering/



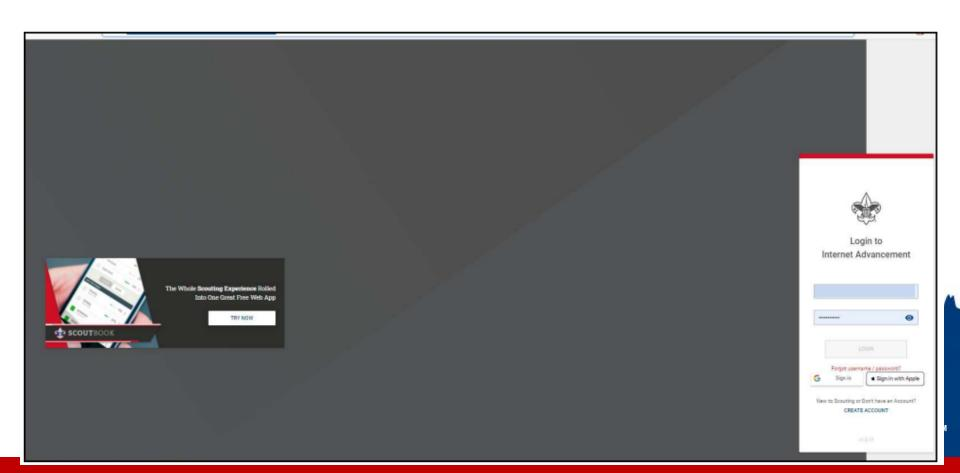




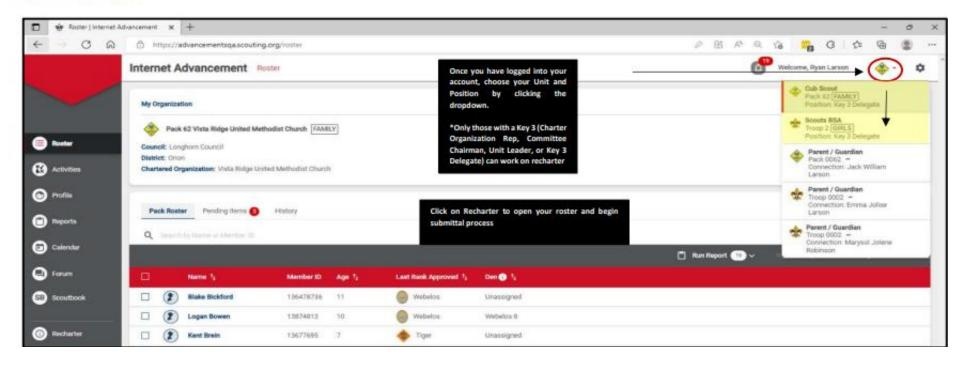
# Internet Rechartering may be accessed by the Unit Leader, Charter Org Rep, Committee Chairman or Key 3 Delegate by logging into their Scoutbook.com or my.Scouting Account or directly at

https://advancements.scouting.org/

Note: Be sure to read <u>all</u> the instructions before beginning the recharter process and review the new **Internet Recharter Guide and Timeline** found at <a href="https://www.scouting.org/resources/internet-rechartering/">https://www.scouting.org/resources/internet-rechartering/</a>



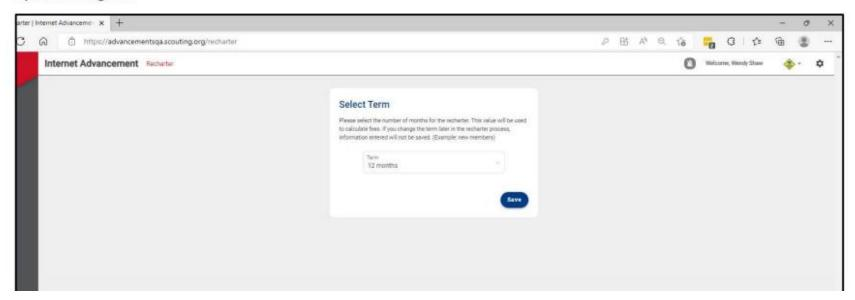
#### **Open Recharter**





#### Select your recharter term.

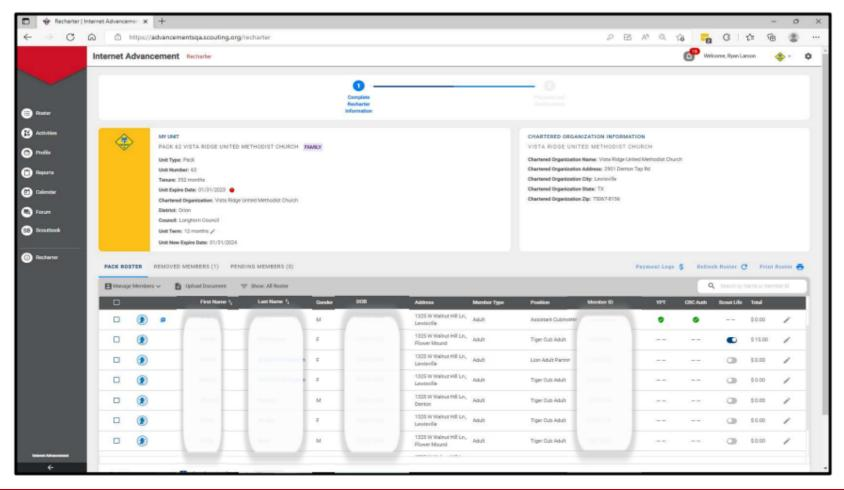
Consult with your Unit Commissioner or Council Registrar before selecting another term other than 12 months. If you change the term later after information has been entered, any information previously entered will need to be inputted and uploaded again.





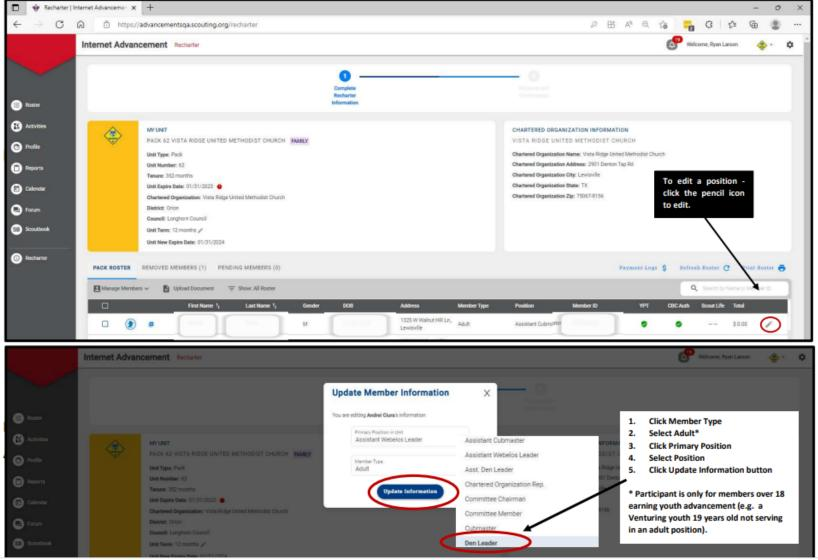
#### Once the roster is loaded, you may start editing the roster

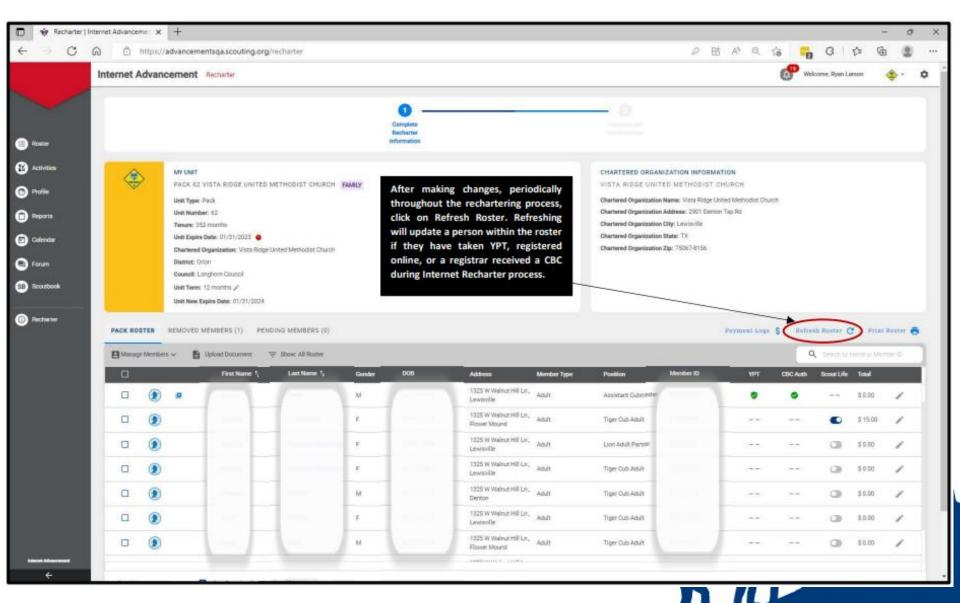
- YPT Red Exclamation Point Youth Protection Training has not been completed and recorded in the person profile or the YPT has expired
- YPT Green Checkmark Youth Protection Training is current
- CBC Auth Green Checkmark New Criminal Background Disclosure has been received and recorded in the person profile
- CBC Red Exclamation Point New Criminal Background Disclosure has not been received
- Scout Life Toggle off No subscription has been added to the registration
- Scout Life Toggle on Subscription has been added to the registration
- No status "- -" Not applicable (New Members, youth, and no fee adults)



#### Changing an adult leader position

You have the ability to change a position of a leader by clicking on the pencil icon. Choose the appropriate position within the drop down and click update information.

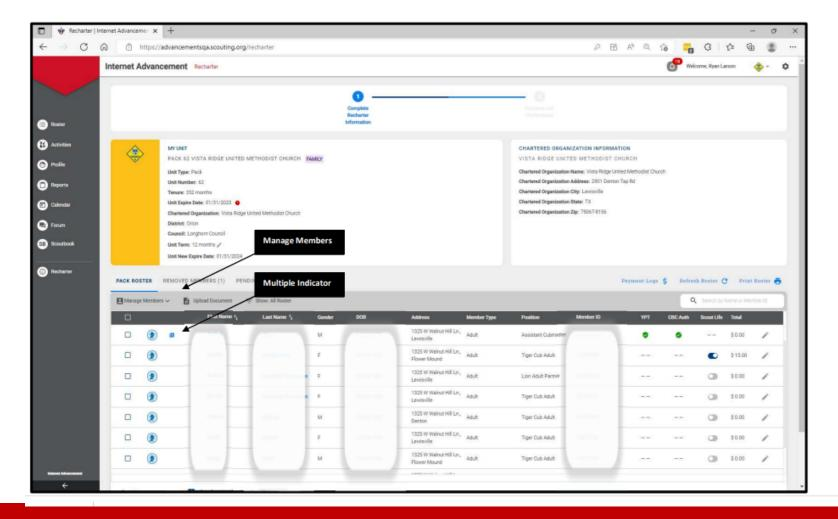




## Adding an Existing Member of Another Unit

Click on Manage Members>Add New Member>Click Existing Member>Enter all required information>Click the Add Member button. The member will show a "+" by their name to indicate they are paying their registration fees in another unit. If they are paying their registration fees in your unit, click the checkbox by their name>Click Manage Members>Click Unmark as Multiple.

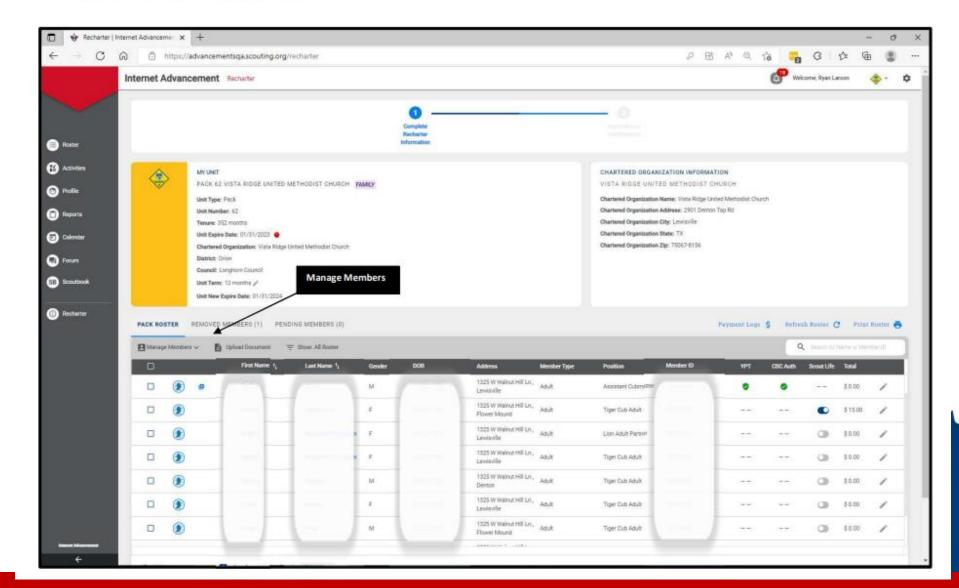
If they are an adult, be sure to add a signed adult application for the new adult member from another unit by clicking the checkbox by their name>Upload Document>Select a file of the application>Click Save

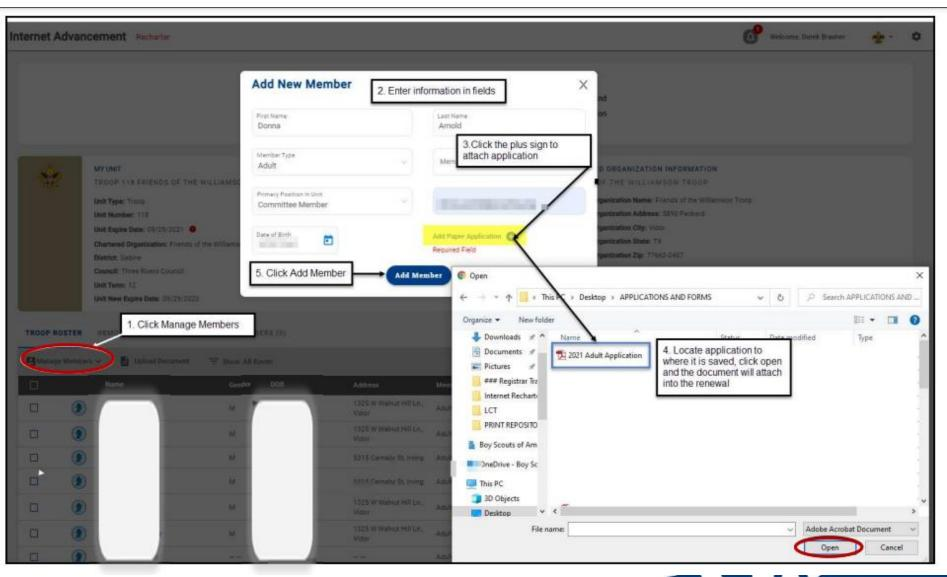




# Adding a New Member

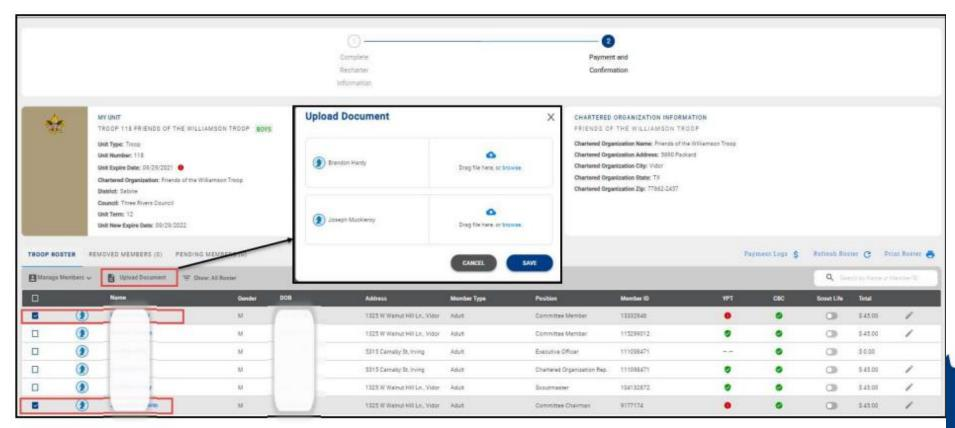
Click on Manage Members>Add New Member>Enter all required information>Click on the "+" sign next to Add Paper Application>Select the file and attach the application >Click the Add Member button.





# Uploading a Group of Documents into the Renewal

A group of documents, perferably in a zip file, can be uploaded into the renewal. They are Adult and Youth Applications, Criminal Background Disclosure
Authorizations, Youth Protection Training Certificate, CORI Form and PA background records. Select the individuals that you are uploading documents for by
checking the box next to their name and click upload documents. A popup will appear and this is where you load the zip file of documents.

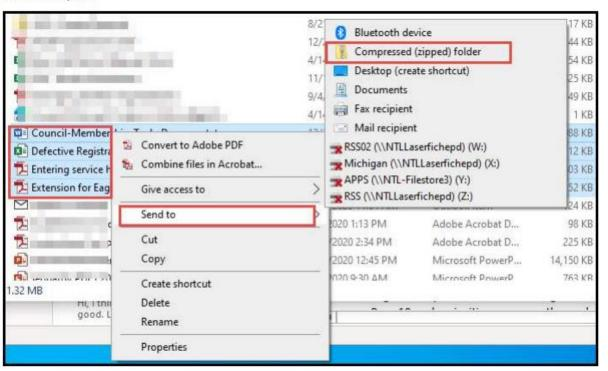


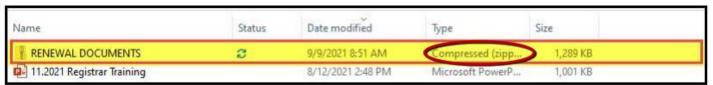
### **Promoting a Member**

In order to promote a youth member to an adult, a youth member to a participant, or a participant to an adult, you must click the box next to the individual you would like to promote. Click Manage members and follow the instructions listed in this User Guide to first remove the person from the charter. Then add them as a new member with the "New Paper Application" option following the instructions in this User Guide to add a person. You will upload a new application, CBC (if applicable), and YPT (if applicable). The member id for the individual will remain the same.

## Creating a Zip File for loading documents

If you are uploading a group of files, use your Zip File option by highlighting the documents, right click after highlighting the documents and select Send to and next slect Compressed (zipped) folder. Once you have created the zip file and named your zip folder, choose the folder when clicking the Upload Document option.





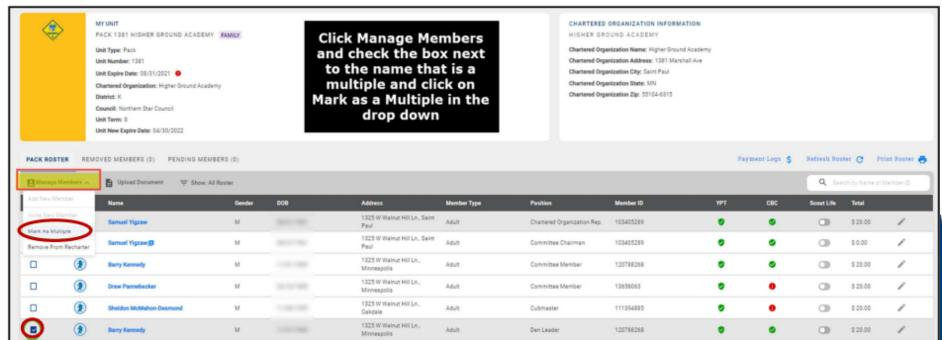


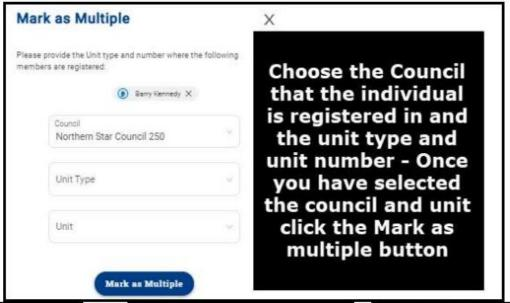
# Adding a Multiple

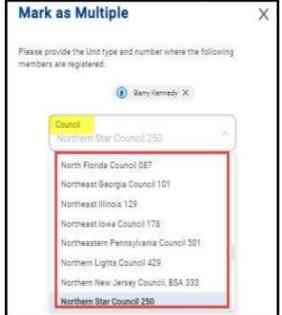
If an individual is paying in another unit, you have the ability to register them in your unit(s) as a multiple and no fee is collected. The unit listed as the multiple unit is the unit they through which they will be paying their recharter fees. If an individual is paying in a council level position, you have the ability to register them in the unit(s) as a multiple and no fee is collected by the unit(s).

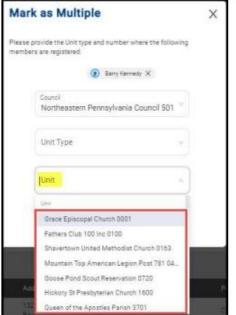
Note 1: For those multipling from a council position select "Non-unit Position"

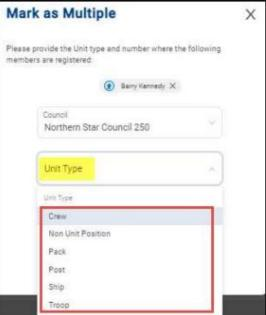
Note 2: The Charter Org Representative is the only individual that can multiple in more than one postion as a committee chair or committee member only. No other adult leaders can multiple in more than one position within the same unit.





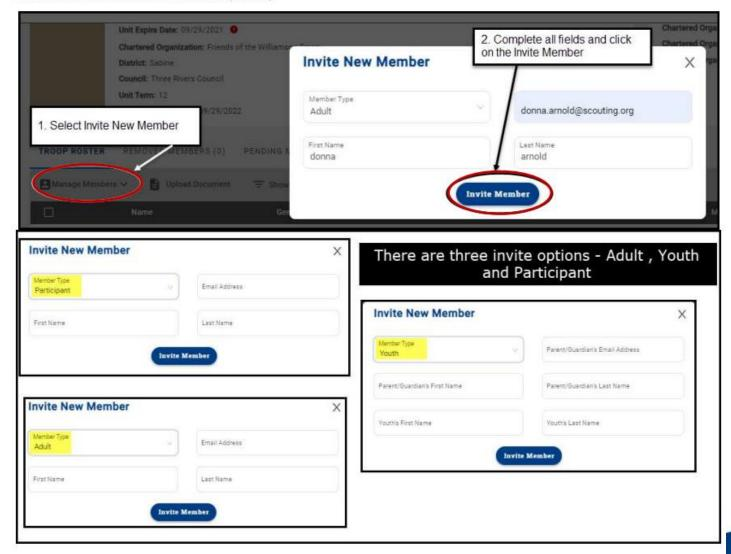






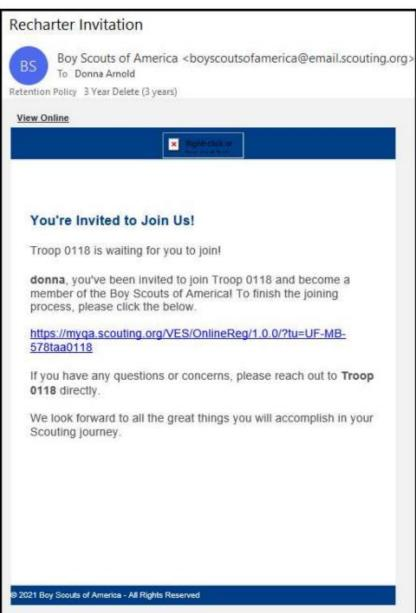


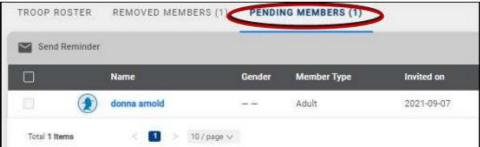
## Invite New Member into the unit (Leads)



An email is sent with a link to complete an online registration. Reminder: click on Refresh Roster periodically throughout processing your renewal. add any new online registrations into your unit. Once the invite is sent, they will appear on the Pending Members Tab.

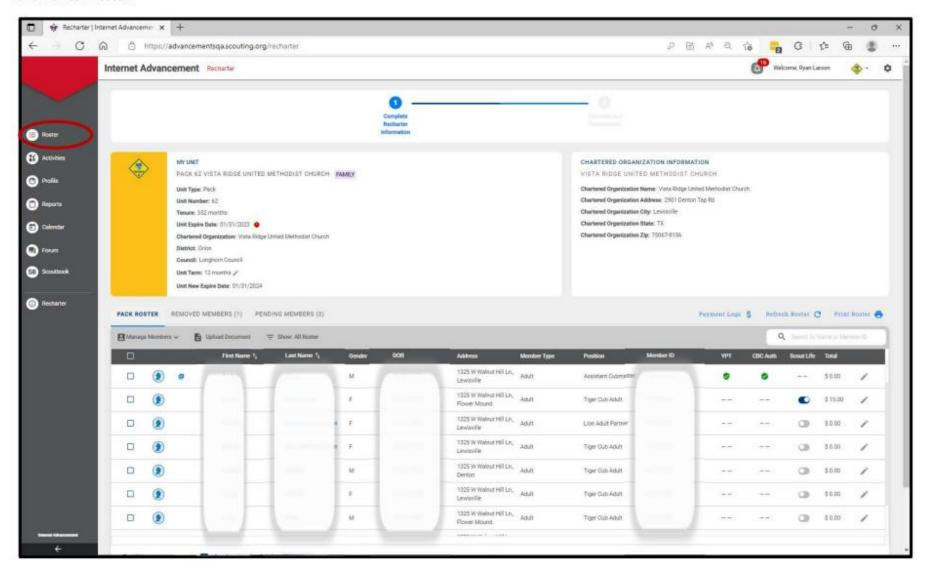


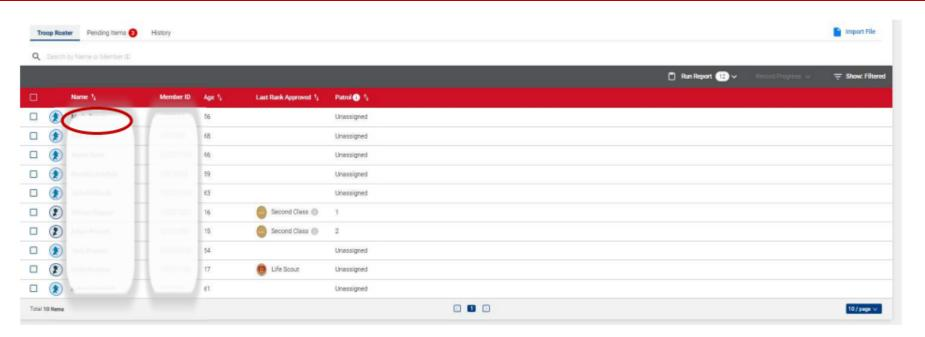


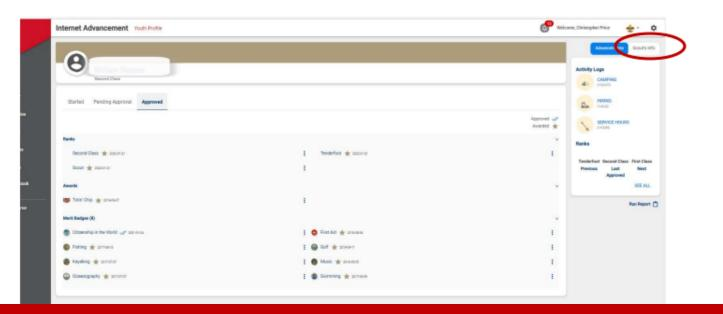


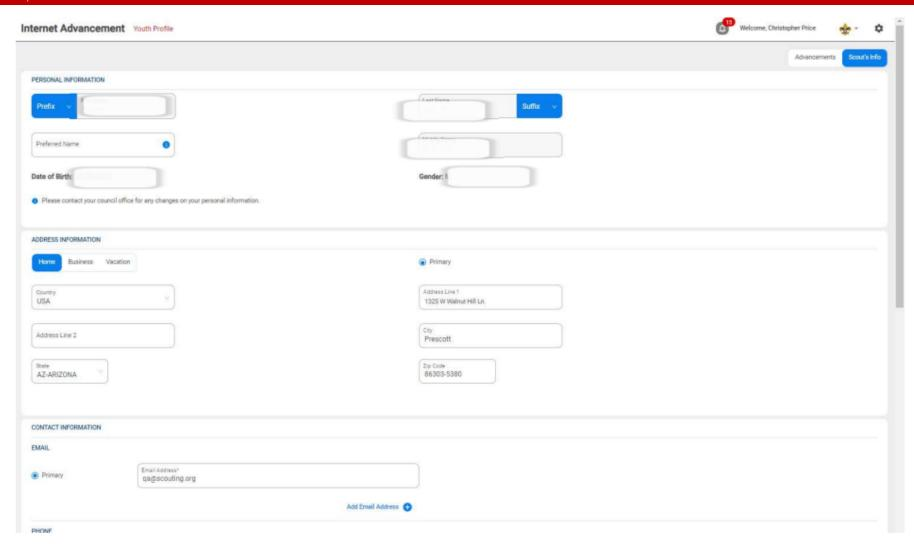
## **Edit Personal Information**

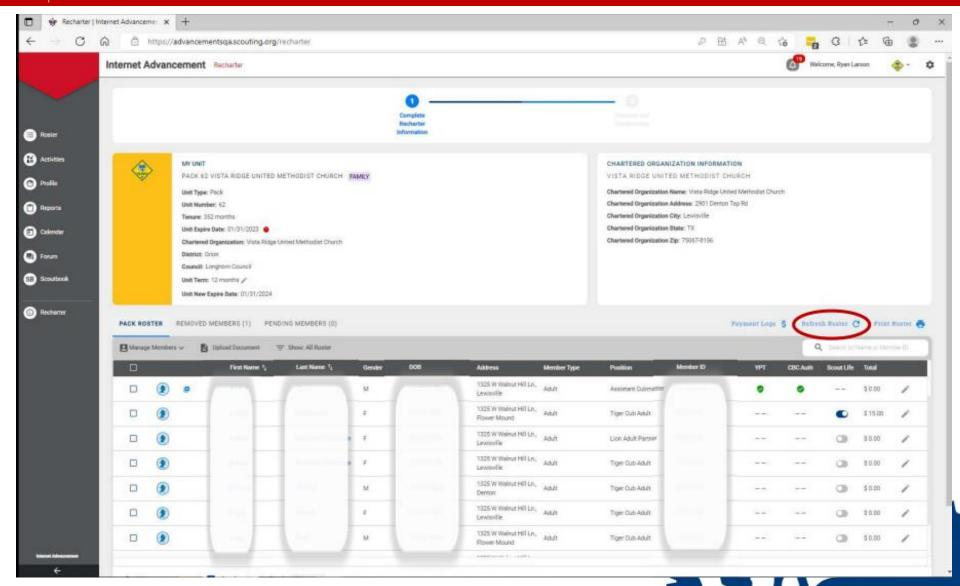
Click Roster. Then the profile of the individual you would like to edit. Edit the information on the profile (for Scouts, click Scouts Info). Then click Recharter and Refresh Roster.









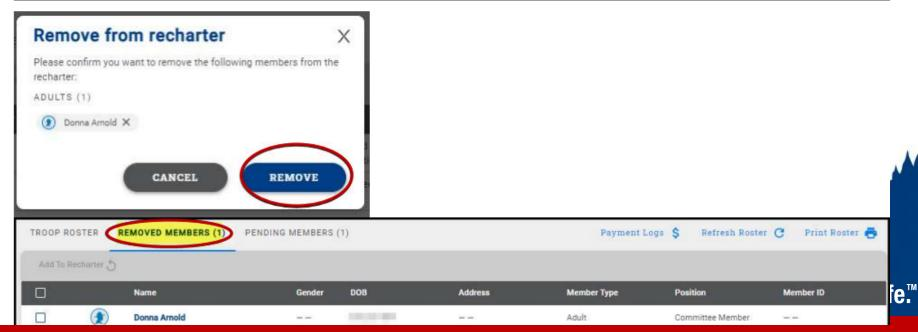


Prepared. For Life.™

## Remove From Recharter

Select the person whom you are removing. Click on Manage Members and select Remove From Recharter. A popup will appear and you will choose Remove. At that point they will be moved to the Removed Members Tab.

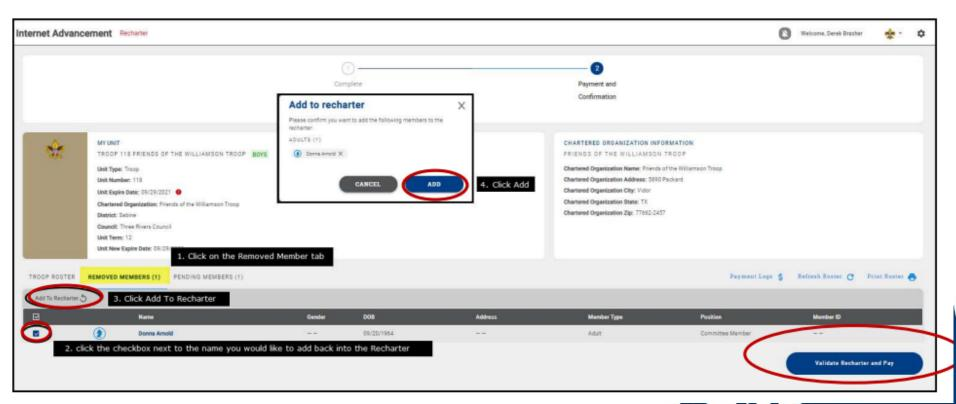




# Adding An Individual Back Into The Recharter After Removing Them

You have the ability to add someone back into the renewal after removing them by clicking on the Removed Member Tab.

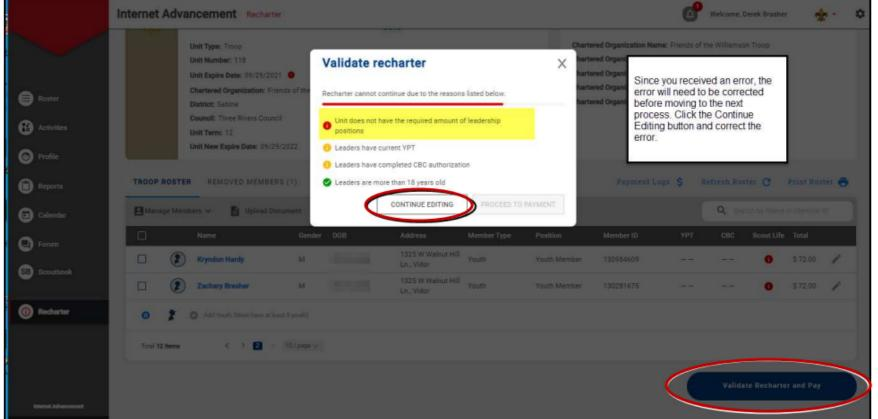
- Click on Remove Member tab
- 2. Check the box next to the person you are adding back into the unit
- 3. Click Add to Recharter.
- A pop up box will appear-click Add

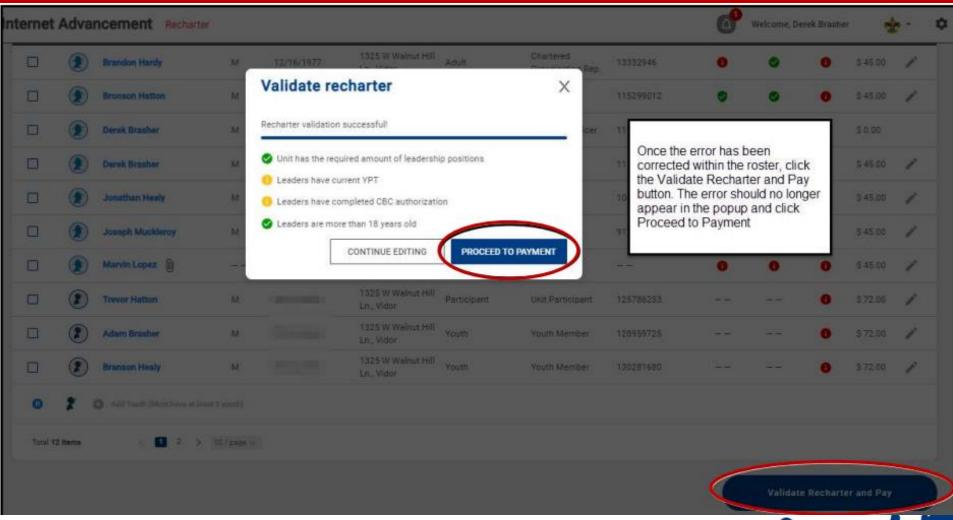


# Validate Recharter and Pay

Once you have updated your roster and attached the necessary documents, click *Refresh Roster* and then the Validate Recharter and Pay. A popup will appear that will display any errors or warnings. At that time you will need to review and correct the warnings and errors before you can continue with your renewal. The errors will have a red bubble next to them and the warnings a yellow bubble. If you receive a warning or warning, you have the ability to correct the warnings if possible and continue through the submittal process.

Once the error has been corrected within the roster, click the Validate Recharter and Pay button. If there are no errors and you have addressed the warnings and you are ready to submit your unit, click the Proceed to Payment button. If you have no errors or warnings and you may proceed straight to payment. You have the option to print your roster by clicking the "Print Roster" button above the search for Name or Member ID bar once you have validated all information and before you move to the payment page.

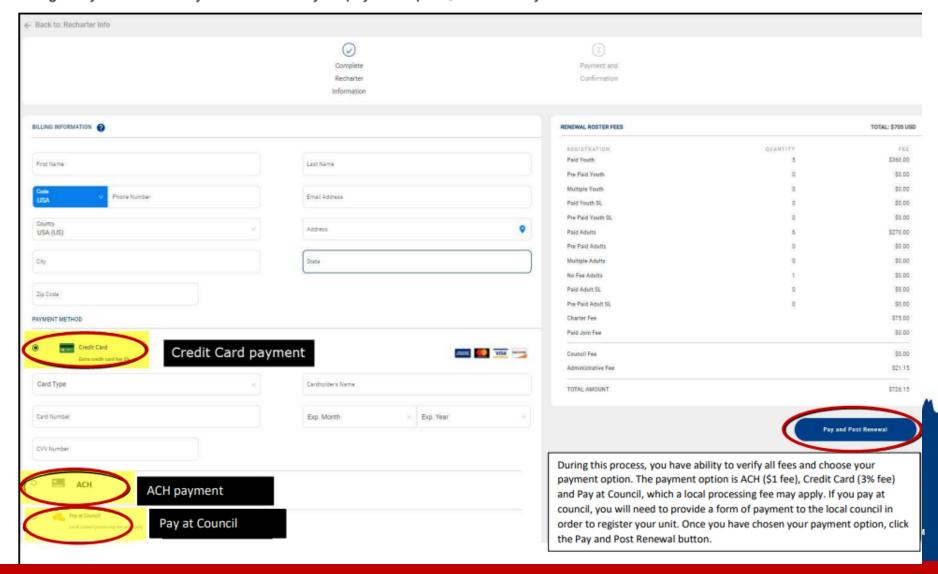




Prepared. For Life.™

# **Payment and Confirmation**

During this process you have the ability to verify all fees and choose your payment option. The payment option is ACH (\$1 fee), Credit Card (3% fee) and Pay at Council. If you pay at council, you will need to provide a form of payment to the local council in order to register your unit. Once you have chosen your payment option, click the Pay and Post Renewal button.



#### Note on ACH

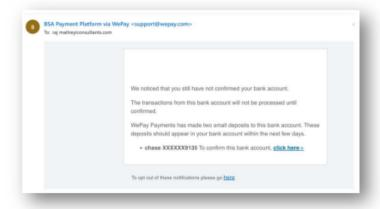
WePay, the payment processor, is the entity with whom ACH transactions occur. (BSA simply receives a confirmation or failure status for the transaction.) Your payment and charter will not be processed until your unit confirms their bank account.

To begin, you will receive an email after you select ACH and click "Pay and Post Renewal." If you did not receive an email, be sure to whitelist or add <a href="mailto:support@wepay.com">support@wepay.com</a> to your SafeSenders list through your email provider. (Also, check the email inbox of the individual submitting the recharter as well as the key 3).



Click the tiny link at the bottom of the modal which appears and asks you to select your bank.

Once clicked, the bank routing and account number will need to be entered. Following this step, a series of microdeposits will be made to the account entered. An email will be sent from WePay to the email entered as the payor information every day for 30 days, which will ask the user to click to a form where they will need to confirm the microdeposit amounts.



Once confirmed, the microdeposits will be reverted and the transaction amount – the full recharter amount – will be immediately withdrawn, and payment will be complete.

### If payment fails, common issues include

- Bank was not confirmed within 30 days
- Bank refused the payment request
- Incorrect bank account information was provided
- Incorrect transaction amount entered for payment
- Insufficient funds in the bank account

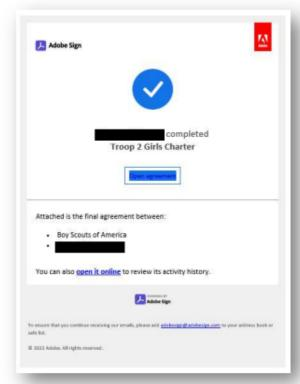


# Signature and Approval

After paying and posting the renewal an Adobe Acrobat Sign document will be sent to your NEW Key 3 (as entered on the recharter) COR Delegate, and Key 3 Delegate. Any of these individuals may sign the document if approval has been discussed with the Charter Organization Representative. It is preferable that it be signed by the Charter Organization Representative. Be sure to save and/or print the recharter renewal prior and after submittal. Once signed and payment has been completed, your recharter process will be complete for your unit.

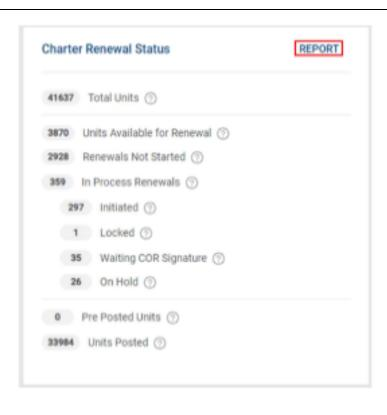


Example of email sent to Key 3, COR Delegate, and Key 3 Delegate. Remember to save/print agreement



Example of recharter completed email after charter has been electronically signed sent to Key 3 COR Delegate, and Key 3 Delegate. Remember to save/print agreement

# Internet Recharter 2.0 – Checking Status



# Council Dashboard

- Lower Right-Hand Corner
- Several Categories of Status
- Hover of (?) for definition
- Click on Report for unit-by-unit status
- Unless in Pre-Posted or Posted, additional work is necessary (e.g., defects to be resolved, signature, etc.)
- Work with Council Registrar and DEs to resolve issues - promptly



# Questions can be answered by...

- Your Unit Commissioner
- ACC for Recharter, John Hearrell
  - jhearrell@nase.org or 817.995.7715



- District Executive for Orion, Bella McKean
  - isabella.mckean@scouting.org or 817.231.8502



- Longhorn Council Registrar, Stacy Cummings
  - Stacy.Cummings@scouting.org or 817.231.8567

